## **IBS06 3-wire DC**



### Miniaturized proximity inductive sensors



#### Benefits

- A complete family. Available in Ø6.5 mm male thread robust stainless steel housings with an operating distance of 2 mm.
- Easy to install. The user can choose between short and long body housings in 2 m PVC cable or M8-disconnect plug versions.
- High precision. The onboard advanced microcontroller ensures better stability with respect to environmental influences, with highly repeatable measurements between -25 and +80°C.
- Integrated diagnostic function with flashing LED in the event of a short circuit or overload
- Easy customization to specific OEM requests: different cable lengths and materials, special labelling, customized pig-tail solutions with special cables and connectors are possible on request.

### Description

IBS06 series represents the optimal solution for industrial automation equipment in applications where space is limited, but long switching distance is needed, including tool-selection and textile machines. The advanced electronics is encapsulated in a robust stainless steel housing. The availability of the M8-plug and 2m-PVC cable connection in short or long housing construction allows flexible mounting.

Output is open collector NPN or PNP transistors.

#### **Applications**


- Non contact detection of metal objects in general position-sensing and presence-sensing in industrial applications
- Particularly suitable for rotational speed monitoring thanks to the high operating frequency



## References

Ord	Order code				
<b>(7</b> 18	3 S 06	F 02			
Enter the	code opti	on instead of $\square$			
Code	Option	Description			
I		Inductive sensor			
В		Cylindrical housing with smooth barrel			
S		Stainless steel housing			
06		Ø6.5 mm housing			
	S	Short housing			
	L	Long housing			
F		Flush			
02		Sensing distance 2mm			
	NO	NPN – normally open output			
	NC	NPN – normally closed output			
	PO	PNP – normally open output			
	PC	PNP – normally closed output			
	M5	M8 plug			
	(null)	2 m PVC cable			

Additional characters can be used for customized versions.



### Extended range, short housing

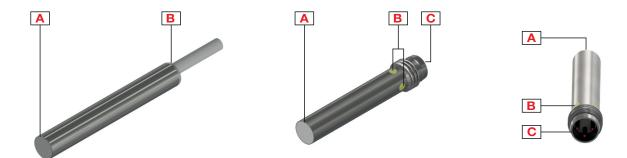
Con- nec- tion	Rated operating distance Sn	Detec- tion princi- ple	Ordering no. NPN, Normally open	Ordering no. PNP, Normally open	Ordering no. NPN, Normally closed	Ordering no. PNP, Normally closed
Cable	2 mm	Flush	IBS06SF02NO	IBS06SF02PO	IBS06SF02NC	IBS06SF02PC
Plug	2 111111	riusii	IBS06SF02NOM5	IBS06SF02POM5	IBS06SF02NCM5	IBS06SF02PCM5

### Extended range, long housing

Con- nec- tion	Rated operating distance Sn	Detec- tion princi- ple	Ordering no. NPN, Normally open	Ordering no. PNP, Normally open	Ordering no. NPN, Normally closed	Ordering no. PNP, Normally closed
Cable	2	Fluck	IBS06LF02NO	IBS06LF02PO	IBS06LF02NC	IBS06LF02PC
Plug	2 mm	Flush	IBS06LF02NOM5	IBS06LF02POM5	IBS06LF02NCM5	IBS06LF02PCM5



# **Structure**



Element	Component	Function	
Α	Sensing face	Flush	
В	LED	Yellow LED: Output flashing: short circuit or overload indication	
С	M8, 3 pin, male connector	For plug versions only	



# Sensing

## Detection

Rated operating distance S <sub>n</sub>	Extended range: 2 mm flush	
Reference target	The operating distance is measured according to IEC 60947-5-2, using a standard target moving axially.  This target is square shape 1 mm thickness, made of steel e.g. type Fe 360 as defined in ISO 630 and it shall be of the rolled finish.  The length of the side of the square is equal to  – the diameter of the circle inscribed on the active surface of the sensing face, or  – three times the rated operating distance S <sub>n</sub> whichever is greater	
Assured operating sensing distance (S <sub>a</sub> )	$0 \le S_a \le 0.81 \text{ x } S_n \text{ (e.g. with } S_n \text{ of 2 mm, } S_a \text{ is } 0 \dots 1.62 \text{ mm)}$	
Effective operating distance (S <sub>r</sub> )	$0.9 \times S_n \le S_r \le 1.1 \times S_n$	
Usable operating distance (S <sub>u</sub> )	$0.9 \times S_r \le S_u \le 1.1 \times S_r$	
Temperature drift	≤ +/-10%	
Hysteresis (H)	120%	



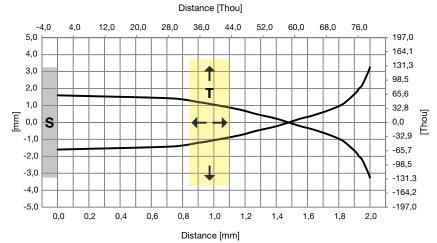
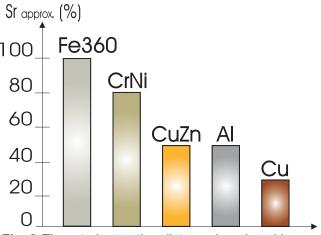


Fig. 1 Flush, 2 mm

## Correction factors

The specific operating distance  $S_n$  refers to defined measuring conditions. The following data have to be considered as general guidelines.





**Fig. 2** The rated operating distance is reduced by the use of metals and alloys other than Fe360. The most important reduction factors for inductive proximity sensors are shown in the figure.

Fe360 : Steel

CrNi: Chrome-nickel

CuZn : Brass Al : Aluminium Cu : Copper

Sr: Effective operating distance



#### Accuracy

Repeat accuracy (R)	≤ 5%

## **Features**

### **Power Supply**

Rated operational voltage (U <sub>b</sub> )	10 to 36 VDC (ripple included)
Ripple (U <sub>rpp</sub> )	≤ 10%
No load supply current (I <sub>o</sub> )	≤ 16 mA
Power ON delay (t <sub>v</sub> )	≤ 20 ms

### **Outputs**

Output functions	NPN or PNP by sensor type
Output configuration	N.O. and N.C. by sensor type
Output current (I <sub>e</sub> )	≤ 200 mA @ 50°C (122°F); ≤ 150 mA @ 50°C80°C (122°F176°F)
OFF-state current (I,)	≤ 50 µA
Voltage drop (U <sub>d</sub> )	Max. 1.6 VDC @ 200 mA
Protection	Short-circuit, reverse polarity, transients and overload
Voltage transient	1 kV/0.5 J

#### Response times

Operating frequency (f)	≤ 2 KHz





### Indication

#### Standard IO mode:

Yellow LED	Output	Description
OFF	OFF	N.O. output, target not present
OFF	OFF	N.C. output, target present
ON	ON	N.O. output, target present
ON	ON	N.C. output, target not present
Blinking	f: 2Hz	Short-circuit or overload

### Environmental

Ambient temperature	Operating: -25° to +80°C (-13° to +176°F)			
Ambient temperature	Storage: -30° to +80°C (-22° to +176°F)	Storage: -30° to +80°C (-22° to +176°F)		
Ambient bumidity	Operating: 35% to 95%	Operating: 35% to 95%		
Ambient humidity	Storage: 35% to 95%	Storage: 35% to 95%		
Vibration	10 to 55 Hz, amplitude 1.0 mm; sweep cycle 5 min; in X, Y and Z direction	IEC 60068-2-6		
Shock	30 G /11 ms. 10 shocks in X, Y and Z direction	IEC 60068-2-27		
Degree of protection	IP67	IEC 60529; EN 60947-1		



## Compatibility and conformity

	IEC 61000-4-2 Electrostatic discharge	8 kV air discharge 4 kV contact discharge
EMC protection	IEC 61000-4-3 Radiated radiofrequency	3 V/m
EMC protection IEC 60947-5-2	IEC 61000-4-4 Burst immunity	2 kV
120 00347-3-2	IEC 61000-4-6 Conducted radio frequency	3 V
	IEC 61000-4-8 Power frequency magnetic fields	30 A/m
MTTF <sub>d</sub>	2914 years @ 50°C (122°F)	
Approvals	CCC is not required for products rated	< 36 V



### Mechanical data

Weight max.	Cable version: short: 32.2g; long: 33g. Plug version: short: 3.7g; long: 4.7g.	
Mounting	Flush mountable	
Material	Housing: stainless steel AISI304 Front cap: Grey thermoplastic polyester	
Max tightening torque	7 Nm	



## ► Electrical connection

Cable	2m, 3 x 0.14 mm <sup>2</sup> , Ø3.2 mm, PVC, grey, oil proof, laser write
Plug	M8 x 1 quick disconnect, 3 pin, male connector



# **Connection Diagrams**

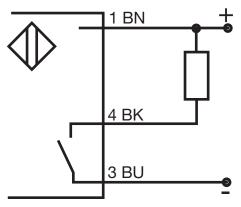


Fig. 3 NPN - Normally open

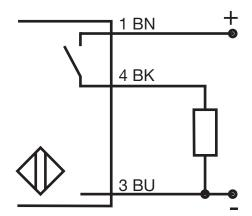


Fig. 5 PNP - Normally open

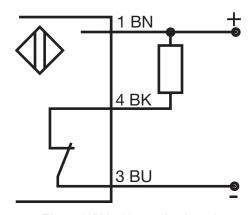


Fig. 4 NPN - Normally closed

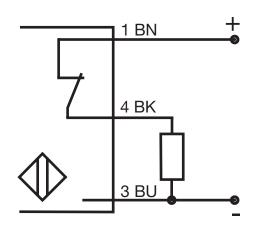
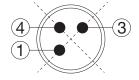


Fig. 6 PNP - Normally closed

Colour code		
BN: brown	BK: black	BU: blue





# **Dimensions [mm]**

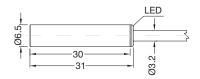


Fig. 7 Short body, flush version, cable

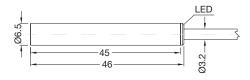


Fig. 9 Long body, flush version, cable

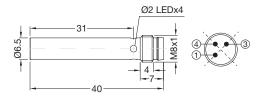


Fig. 8 Short body, flush version, plug

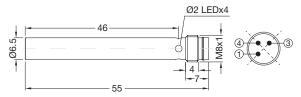
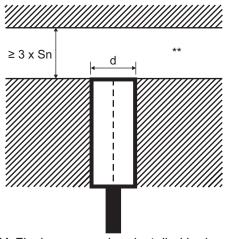


Fig. 10 Long body, flush version, plug



## Installation

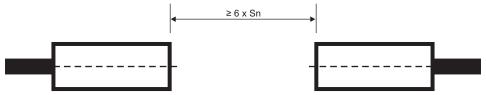


.

Fig. 11 Flush sensor, when installed in damping material

Fig. 12 Flush sensors, when installed together in damping material

### Sensors installed opposite each other

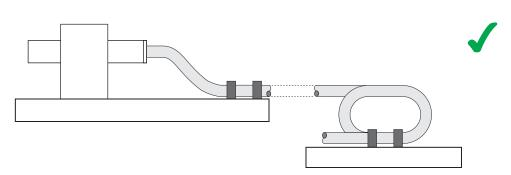


**Fig. 13** For sensors installed opposite each other, a minimum space of 6 x Sn (the nominal sensing distance) must be observed

\*\* Free zone or non-damping material

S<sub>n</sub>: nominal sensing distance d: sensor diameter: 6.5 mm

## Cable version



03/03/2021 IBS06 3-wire DC DS EN Carlo Gavazzi Automation S.p.A. 10



# **Delivery contents and compatible components**



#### **Delivery contents**

- Inductive proximity switch
- Packaging: plastic bag



### **CARLO GAVAZZI compatible components**

· Connector type: CONE... series to be purchased separately



#### **Further reading**

Information	Where to find it
Connectors	https://gavazziautomation.com/images/PIM/DATASHEET/ENG/CONE_DS.pdf



COPYRIGHT ©2021

Content subject to change. Download the PDF: www.gavazziautomation.com