GEFRAN KS-I PRESSURE TRANSMITTER



Main Features

- Ranges: from 4 to 1000 bar
- Compact size
- Wetted parts: Stainless steel



KS transmitters are based on film sensing element deposited on stainless steel diaphragm.

Thanks to the latest state of the art SMD electronics and compact all stanless steel construction, these products are extremely robust and reliable.

TECHNICAL DATA

Output signal	IO-Link						
Non Linearity (BFSL)	± 0.15% FS (typ) ± 0.25% FS (max)						
Hysteresis	+ 0.1% FS (typ) + 0.15% FS (max)						
Repeatability	± 0.025% FS (typ) ± 0.05% FS (max)						
Zero offset tolerance	± 0.15% FS (typ) ± 0.25% FS (max)						
Span offset tolarance	± 0.15% FS (typ) ± 0.25% FS (max)						
Accuracy at room temperature	< ± 0.5% FS						
Pressure ranges	From 4 bar to 1000 bar (See table)						
Overpressure (without degrading performance)	See table						
Pressure containment (burst test)	See table						
Pressure Media	Fluids compatible with Stainless Steel AISI 430F and 17-4 PH						
Housing	Stainless Steel AISI 304						
Power supply	18-30Vdc						
Maximum current absorption	1 W						
Zero adjustment	"Autozero" function						
Communication interface	IO-Link						
Cycle time	1 msec						
IO-Link version	1.1						
Transmission type	COM3 (230.4 kBaud)						
Profile	Smart sensor generic profile						
SIO Mode	Yes						
Required class for Master port	A						
Pressure data resolution	14 bit						
Temperature data resolution	12 bit						

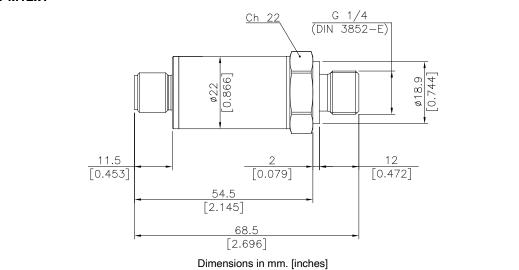
Power supply polarity reverse protection	YES						
Integral temperature	Sensor on electronic board						
Operating temperature range (process)	-40+125°C (-40+257°F)						
Operating temperature range (ambient)	-40+105°C (-40+221°F)						
Compensated temperature range	-20+85°C (-4+185°F)						
Storage temperature range	-40+125°C (-40+257°F)						
Temperature effects over compensated range (zero)	± 0.01% FS/°C typ. (± 0.02% FS/°C max.)						
Temperature effects over compensated range (span)	± 0.01% FS/°C typ. (± 0.02% FS/°C max.)						
Warm-up time	< 30 sec.						
Mounting position effects	Negligible						
Humidity	Until 100%RH non-condensing						
Weight	80-120 gr. nominal						
Mechanical shock	100g/11msec according to IEC 60068-2-27						
Vibrations	20g max at 102000 Hz according to IEC 60068-2-6						
Ingress protection	IP65/IP67 (M12 version) with female homologated connector mounted, tightening torque 0.6Nm + low strenght threadlocker						
Output short circuit and reverse polarity protection	YES						
EC Conformity	According to Directive 2014/30/ EU						

PRESSURE RANGES

RANGE (Bar)	4	6	10	16	20	25	40	60	100	160	200	250	400	600	1000
Overpressure (Bar)	8	12	20	32	40	50	80	120	200	320	400	500	800	1200	1200
Burst pressure (Bar)	16	24	40	64	80	100	160	240	400	640	800	1000	1500	1500	1500

INSTALLATION DRAWINGS

Connector M12x1



ELECTRICAL CONNECTION

Z - 4 pin male connector M12 x 1	PIN	SIGNAL	FUNCTION
	1	L+	Power Supply (+), (nominal 24Vdc)
$\left(\begin{array}{c} 0\\ 0\\ 0\\ 1 \end{array} \right)$	2	I/Q	Digital Output (DO* - SSC 1.2)
	3	L-	Power Supply (-), GND
	4	C/Q	IO Link / Digital Output (DO* - SSC 1.1)

*output current limit = 200mA

PRESSURE PEAKS PROTECTION

Many industrial applications, especially in hydraulics, could present dangerous phenomena like cavitation, liquid hammer or pressure peaks, due for example to pumps start and stop or fast closing of a valve.

These phenomena can be harmful to the transducer.

The KS series, upon request, is available with an integrated pressure snubber which, thanks to a 0.5 mm diameter through hole, eliminates these harmful peaks, to protect the transducer.

Contact Gefran to request the version with pressure snubber.

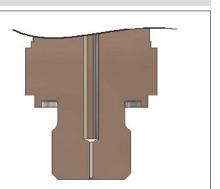
AUTOZERO FUNCTION

The Autozero function is activated by IO-Link command.

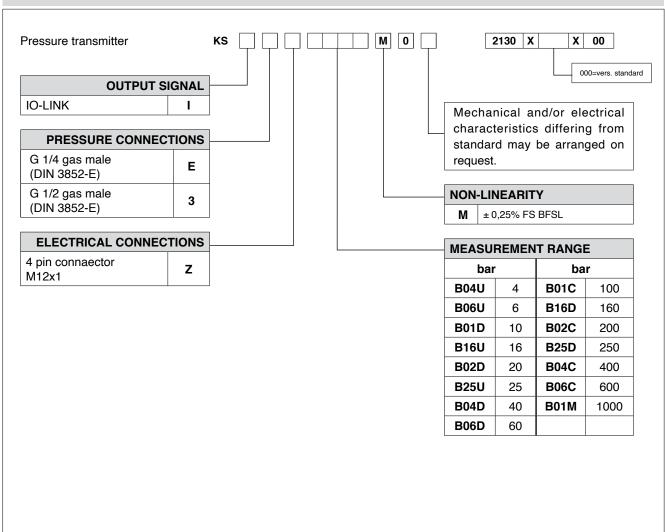
All zero drift caused by temperature change on the tip can be removed by using this function.

This autozero procedure must be performed at zero pressure only, when the sensor is completely installed on the system.

See operating manual for complete Autozero Function explanation



ORDERING INFORMATION



Calibration Standards

Instruments manufactured by Gefran are calibrated against precision pressure calibration equipment wich is traceable to International Standards.

Es: KS - I - E - Z - B04C - M - 0

Pressure transmitter KS IO-Link, G1/4 male (DIN 3852-E) pressure connection, M12x1(4 pin), 0...400 bar pressure range, \pm 0.25% FS non-linearity.

Sensors are manufactured in compliance with: - EMC 2014/30/EU Compatibility Directive - RoHS 2011/65/EU Directive

Electrical installation requirements and Conformity certificate are available on our web site: www.gefran.com

GEFRAN spa reserves the right to make any kind of design or functional modification at any moment without prior notice.



GEFRAN spa via Sebina, 74 25050 PROVAGLIO D'ISEO (BS) - ITALIA tel. 0309888.1 - fax. 0309839063 Internet: http://www.gefran.com